Other models in the Ancar range:

Series 1







Sd-175



Sd-25





Sd-25 Scandinavian



Sd-60 Scandinavian



Cd-25



Ancar 3200



Ancar 3100









Sd-6o

Sd-150



Sd-300 Scandinavian Sd-350 Touch Expert












Cd-8o













Antoni Carles, S.A.

Volta dels Garrofers, 41-42 Polígono Industrial "Els Garrofers" 08340 Vilassar de Mar (Barcelona-SPAIN) Tel. (34) 93 754 07 97 Fax (34) 93 759 26 04 www.ancar-online.com / e-mail: ancar@ancar-online.com









GO UP IN THE WORLD! In innovation, in design, in expectations















Subject to design and/or specifications changes without prior notice. Made in Europe. January 2014.



WELCOME TO ANCAR

Welcome to the world of Ancar where we believe work is about pleasure and joy. Despite the international growth of our company, we have not lost our "family spirit", nor innovative focus since 1958.

Please join us in our world, where stylish design meets strong and reliable construction. Please enjoy the pleasure of innovation whilst maintaining great value for money.

Please discover the honest and committed after-sales team behind the perfect product.

We love to offer our clients the very best, because we trust the excellent ergonomics and reliability of Ancar



Ancar



Welcome to the New Series:

treatment units with suspended chair and without obstacles, allowing total freedom of leg movement for dentist and their assistants.

The ergonomic design means all components are integrated and coordinated together, so that any dental work can be done as well, comfortably and efficiently as possible.

The perception of looking at such a technologically advanced, customizable and is transferred into the design and look of the consulting room. And, of course, made of

New Series 5: undoubtedly the best choice!



Sd-550 Touch Expert

Electronic treatment unit (Whip arm delivery system)



Sd-575 Touch Expert

Electronic treatment unit (Hanging hose system)





Electronic treatment unit (Unit + cart Cd-80 Touck Expert)

GO UP IN THE WORLD! In innovation, in design, in expectations. TECHNOLOGY
Touch Expert



THE TREATMENT UNITS OF THE NEW SERIES 5 FROM ANCAR INCORPORATES WHAT WE HAVE CALLED "Touch Expert".

Our interpretation of how technology gives professionals new experiences and applications to make their work more precise, safer and more dynamic. Touch technology is constantly taking over in any area of our society thanks to its great simplicity,

ease and reliability. The interaction, the dialogue between machine and user, its versatility and durability makes this technology ideal for maximum performance from your dental unit. "Touch Expert" is Ancar's offer to give professionals greater performance, maximum precision and informative details verging on perfection. With the New Series 5 "Touch Expert" from Ancar you will enjoy a new experience that is as practical, simple and intuitive as it is profitable

NEW



Simple, Dynamic and clear screen: Easy and Intuitive.



Asses the work pace. Statistics on the unit's use.



Personalise your unit with 4 different users.



Maximize the features of your micromotor. Torque control in Ncm, direct or reverse rotation.



Programme the instruments to your standard settings.



Setting the working parameters of each instrument.

NEW STIMULATING DESIGNS AND INNOVATIONS LOOKING FOR PRACTICALITY, SIMPLICITY AND DURABILITY.

The innovative power and Ancar's continuous improvement in every area of the dental unit, makes it better in ergonomics, hygiene and safety, in order to have a comfortable, safe and reliable intervention



Cannulas arm with adjustable height (3 positions).



Wireless Foot Pedal (optional).



djustable height Narrow backrest (optional).



Multi-position articulated and ergonomic headrest for children and adults.



Customized water box made of anticorrosive aluminium.



Optional auxiliary tray. Working surface dimensions: 400 x 300 mm.



Electronic

system)

treatment unit

(Whip arm delivery

FEEL COMFORTABLE, WORK AT EASE

The principle behind the New Series 5 is comfort and ergonomics. Comfort and working ergonomics for doctor and assistant with total freedom for more natural movement and maximum flexibility in work positions.

The new Series 5 has been conceived to make your interventions simpler, more agile and effective. The suspended chair improves working accessibility, with an elevation range of between 380 and 800 mm for working sitting or standing



Large capacity water unit with door for easy access.



auxiliary support from the work position.



Electronic

treatment unit

Hanging hose system


NEW VERSIONS, MAXIMUM PERFORMANCE.

The Sd-575 features the hanging hose system offering the traditional style delivery unit with flexible positioning for different working styles.

Greater performance for top level treatments and intuitive, programmable handling of the instruments according to the specific conditions of each instrument



Rear view in working position.







ONE MODEL FOR MULTIPLE USES.

Effectively the Sd-580 Touch Expert is the ideal solution for queries involving different professionals, or users used to working with the independent mobile cart system.

Its innovative and robust design and the total integration of the digital technology with its service makes this model an innovative, reliable unit that is highly versatile for any kind of clinic



DETAILS
THAT
MAKE THE
DIFFERENCE





Integrated USB port as standard. Auxiliary air, water and 220 V sockets for peripheral instruments.



Removable and autoclavable instrument support.



Made in light, anticorrosive aluminium alloy.



Suction filter that is easy to access and clean.



Robust build quality and cutting-edge technology.



Wide range of elevation from 380 to 800 mm. For sitting and standing interventions.

DETAILS THAT MAKE THE DIFFERENCE

WIRELESS FOOT PEDAL AS STANDARD





NEW WATER BOX: ELEGANT, HYGIENIC AND FUNCTIONAL

Large capacity water box.



Easy access door to the suction and disinfection systems.





Porcelain cuspidor bowl, manually revolving and built-in turning safety.



Removable, self-fixing spittoon bowl.



Removable cup filler for easier cleaning.

PERSONALISE THE UNIT TO SUIT YOU

DISINFECTION SYSTEMS AND AMALGAM SEPARATION

WATER
DECONTAMINATION
SYSTEM



WEK water decontamination system for instrument hoses. Combined, automatic water circuit decontaminating cycles in rotating instruments. Non-toxic, continuous and effective decontaminating effect. Automatic supervision of sterilized dosing. Maintenance-free operation.

SUCTION HOSE DISINFECTION SYSTEM





H1 System of continuous cleaning and complete disinfection of the suction system. Without need for additional manual disinfection.
H1 includes the S1 automatic suction hose selection system.

AMALGAM SEPARATION SYSTEM





Built-in amalgam recovery and air and water separation systems with selection valve: dry or wet suction.

LAMPS

The new generation of high-specification lamps with LED technology offer a wide range of benefits:

- LED lights generate a natural quality light which guarantees sharper vision in comparison with halogen light since they offer a greater visual field, fewer shadows during the treatment process and a whiter cold light.
- LED light sources are longer lasting than the halogen bulbs; with minimum heat generated and lower consumption.



TECHNICAL FEATURES	ALYA	MAIA	POLARIS	IRIS	EDI
Technology	LED	LED	LED	LED	halogen
Light source	2 LED's	2 LED's	10 LED's	8 LED's	1 halogen
Colour temperature (°K)	5.000 K	5.000 K	4.200 K to 5.800 K	4.200 K to 6.000 K	5.000 K
Light intensity (lux)	3.000 to 50.000 lux	3.000 to 35.000 lux	8.000 to 35.000 lux	8.000 to 35.000 lux	8.000 to 25.000 lux
Colour rendering index (CRI)	95	85	} 85	 93	95
Illuminated area (mm)	180 x 90	170 x 85	140 X 70	140 X 70	180 x 60
Full HD video camera (pixels)	no	no	no	yes (1,920 x 1,080 px)	no
Power supply	17-24 vac 50/60 hz	17-24 vac 50/60 hz	12-24 vac 50/60 hz	12-24 vac 50/60 hz	17v - 50/60 hz
Consumption	26 W	9 W	29 W	50 W	95 W
Guarantee	24 months	12 months	24 months	12 months	12 months
Certificate according to directive	93/42 CE class I	93/42 CE class I			

PERSONALISE

SUIT YOU

THE UNIT TO







'Start' Monitor Mount.

IMAGING SYSTEMS

LCD monitor 17" to 24", high resolution (1280 x 1024). Lasting screen, versatile and high output display with a wide range of integrated video options, designed specifically for dentistry environments. Antiglare optical crystal. Metal housing.





Wide range of intraoral cameras with integrated systems, ideal for training and motivate patients in all treatment phases. Clear and simple images for immediate use.

BRUSH-FREE INDUCTION MICRO MOTOR

Brushless induction Micromotor with ENDO functions.

Programable for contra angle ration, minimum and maximum speed, par, torque, forward/reverse and optic light intensity.

'Faro' Monitor Mount with side

and vertical rotation.

High benefits at high and low speed (from 100 to 40.000 rpm), which allows a wide range of interventions:

- High speed for restoration work.
- Low speed (100 4000 rpm) for endodontic.
- Automatic reverse rotation when the selected par is reached.

- Automatic return to counter clockwise (adjustable time delay).
- Autoclavable.
- Light, powerful and quiet.
- Virtually no maintenance.
- Long working life.
- Non-vibrating.



AUXILIARY TRAYS



Double standard auxiliary tray (410 x 310 mm).

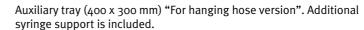


Big auxiliary tray (350 x 230 mm).



Small auxiliary tray (285 x 190 mm).







Auxiliary tray "Faro" (405 x 365 mm).



Tray holder, removable and with silicone protection.

CUSHION FOR CHILDREN



STOOLS

OPTIONAL RIGHT-SIDE ARM



HEADREST AND BACKREST



CUSPIDOR COVER COLOURS



STANDARD RANGE UPHOLSTERY COLOURS



'SOFTDRIVE' UPHOLSTERY COLOURS



TECHNICAL FEATURES

FUNCTIONALITY

- Chair vertically suspended and raised to improve accessibility to the patient, with a lifting range from 380 to 800 mm to work standing or seated.
- Connection box built into the water unit.
- Up to 8 instruments: 5 in the main tray and 3 in the auxiliary support.
- Multifunctional and proportional electronic pedal with water selection, micromotor reverse turn, "Chip blower function" and unit movements.
- Auxiliary tray (310 x 410 mm) for small hand-instruments.
- Possibility of turbine and micromotor (M4o) interchange in the same hose.
- Automatic ON/OFF lamp in rest and return to cuspidor position.
- Individual water flow regulation for each instrument.
- Quick connection Kit: USB 2.0 port built + air/water intake + output 230 V. installed as standard.
- ON/OFF supplying water and air to the unit.
- Programmable torch effect in selecting instruments with light.
- Syringe 6F. Stainless steel installed as standard.

PROGRAMMING

- Electronic unit controlled by microprocessor with "Touch Expert" display.
- "Autotest" of the unit at start up.
- Identification of the dental centre, date and time.
- Programming for 4 different users and configuration of instruments for each one.
- Programming of ultrasound work parameters in ENDO, PERIO, SCALER, work range, and instrument light intensity.
- Adjustment of micromotor work parameters (with ENDO functions): torque control in Ncm, direct or reverse rotation, irrigation mode (spray/water), type of counter-angle and two types of speed: from 200 to 40,000 rpm and from 100 to 4,000 rpm.
- Graphic display of ultrasound power level and real turbine working speed.
- Statistics of the use of the unit: chair movements, instrument use, frequent warnings and recent warnings.
- System for detecting and controlling faults or warnings.
- Choice of language for working.
- Countdown function.
- Electronic adjustment of the cup water filling time and spittoon bowl flush with combined or individual setup.
- "Update Device" system: includes the latest programming updates even years after purchase.
- "Chip-blower" automatic programming.

ERGONOMICS

- Electrically operated chair with trendelenburg and 5 position memories (three for working, reset and return to cuspidor).
- Diaphanous, obstacle-free space under the chair increasing work positions for dentist and assistants.
- Multi position articulated head with minimum height of 380 mm, facilitating treatments in the upper pieces.
- Manually revolving spittoon bowl tray adaptable to the patient's distance.
- Chair movements available on control pedal and keypad (principle and assistant).
- Arm and instrument tray with mechanical compensation and pneumatic brake: better handling with less effort.
- Optional right-side arm turning through 180°.
- Cannulas arm with adjustable height (3 positions).
- Ergonomic headrest at the same level as the optional backrest.
- Optional tight backrest.

SAFETY FEATURES

- In support of auxiliary cannula, back and lower part of the chair.
- In the chair upholstery when getting off.
- Of movements by main and auxiliary keyboard.
- On optional instruments (turbine, micromotor and ultrasound) through adjustor pedal.
- In choosing a second instrument.
- In turning spittoon bowl.
- Unit conceived according to health product directive 93/42/CEE, design and construction meeting dental product standards: EN1640/ ISO7494, and safety, IEC standards.

HYGIENE

- Removable and autoclavable silicone instrument mat.
- Standard suction hoses removable and thermo disinfected.
- Easy-clean suction filter.
- Removable spittoon bowl tray self-fixing at 135°.
- Removable cup filler for easy cleaning.
- Rotary instrument oil recuperator.
- Designed for easy cleaning and disinfection."WEK" optional system for decontaminating water in instrument
- Optional "H1" system for disinfecting suction hoses.
- Amalgam separation for wet or dry suction systems.

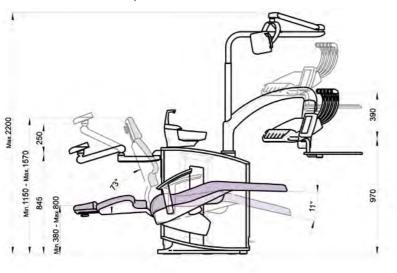
MATERIALS

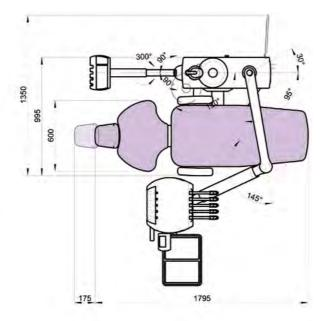
- ALUMINIUM CORE: Unit, chair and pedal manufactured in light anti-corrosive aluminium alloy.
- Porcelain cuspidor bowl.
- "Standard" and "Soft drive" upholstery, high quality and hygienic, fireproof, steam and air permeable, highly elastic and pleasant feel.



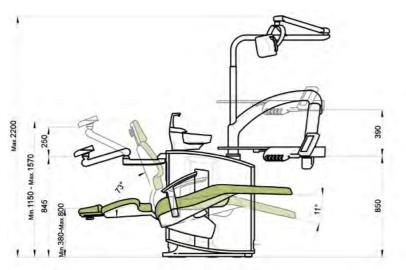
DIMENSIONS

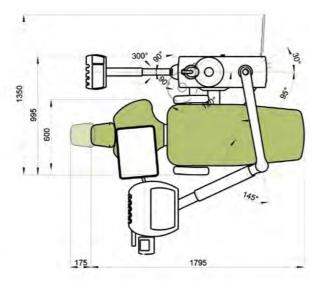
Sd-550 Touch Expert



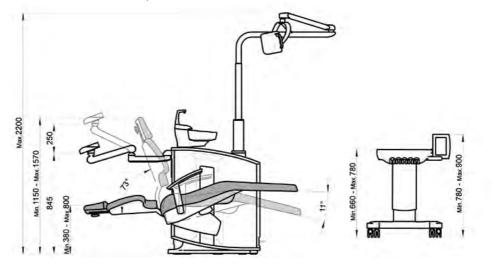


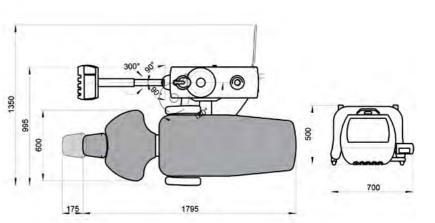
Sd-575 Touch Expert





Sd-580 Touch Expert





TECHNICAL DATA

Voltage 220 - 240 V~

Frequency 50 Hz

Air pressure 5,5 Bar

Water pressure 3 Bar

Power 1200 W

Electrical protection type I

Type of operation Intermittent

Maximum load (patient) 160 kg

Maximum tray instrument-holder load 2 kg

Electric micro-motor instrument 24 Vdc / 65 W

Mx micro-motor instrument 24 Vdc / 60 W (130 Light instruments 3v - 7v / 2.5 W

Ultrasound 24 Vac / 35 W

(130 W pico) / V ne of dental unit
the of installation
in fuse
vement chart fuse, 24 V line
mary transform fuse, 9015093 PCB
power line 24 V ac (yellow/blue)
d power line 24 V ac (blue/Browr
V ac protection (red/red)

connection 500 W
tact connections chart free power Max 25
auxiliary output 50 W

Electronic

Permanent

T 6.3 A / 250 V

T 32 mA /250 V

TT 2.5 A /250 V

Polyswitch RUE400

Polyswitch RUE400 + RUE600

Polyswitch RUE600 + RUE185

4 x water box
3 x instrument tray
1 x circuit box
500 W / 230 V Relays 20 A /250